

### 975 S. California Ave. Palo Alto, California

# LEASE ♦ BUILD-TO-SUIT ♦ SALE Stanford Research Park



\*Note: Proposed Architect renderings. Build out may not end up exactly as depicted.

Research & Development Zoning
Potential for Professional/General Office
(subject to Stanford approval & other conditions)

Existing Building 55,000 Square Feet 3 acre site (approx.)

For More Information, contact:

Chris Bryant / CA DRE # 01013508 WEST VALLEY PROPERTIES, Inc. / CA DRE # 00616994 280 Second Street, Suite 230, Los Altos, CA 94022 Tel: 650-559-4675

EMAIL: cb@westvalleyproperties.com

### **Proposed New Entry & Façade**



\*Note: Proposed Architect renderings. Build out may not end up exactly as depicted.



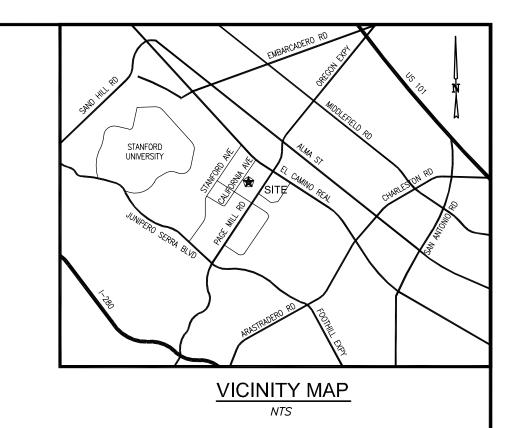
\*Note: Proposed Architect renderings. Build out may not end up exactly as depicted.

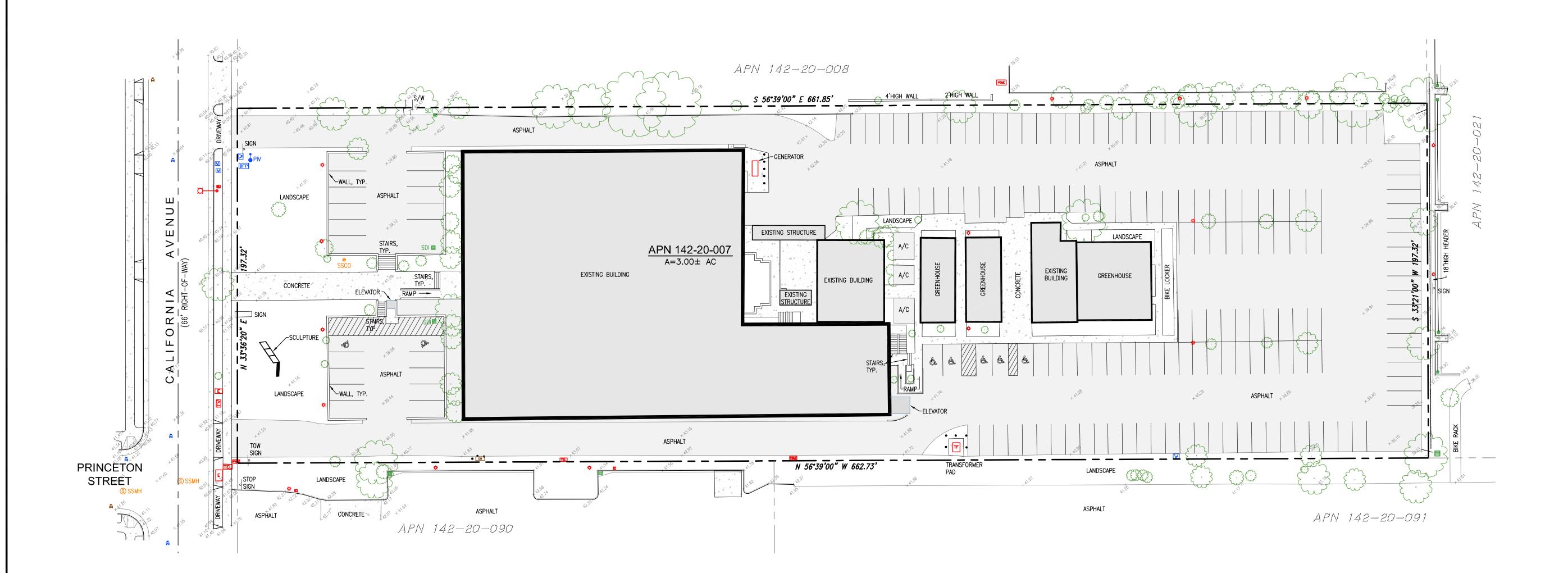
#### **Proposed New Landscape Plan for Front of Building**



\*Note: Proposed Architect renderings. Build out may not end up exactly as depicted.

## Existing Building Site Plan





### LEGEND & ABBREVIATIONS

PROPERTY LINE - SUBJECT PARCEL
PROPERTY LINE - ADJACENT PARCELS
MONUMENT LINE / CENTERLINE, AS NO

WILL WATER METER

WATER VALVE

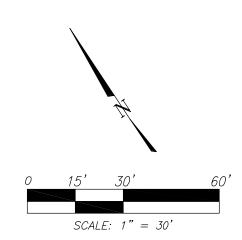
STORM DRAIN MANHOLE

STORM DRAIN INLET

LIGHTING
GAS VALVE

BOLLARD

SEWER CLEANOUT



#### **BENCHMARK**

ELEVATION = 43.18

BM 2085

CHISELED SQUARE ON TOP OF CURB OF THE NORTHWEST CORNER OF THE NORTHWEST RETURN AT THE INTERSECTION OF PRINCETON AVENUE AND COLLEGE AVENUE.

Civil Engineering ~ Surveying ~ Land Planning

Civil Engineering ~ Surveying ~ Land Planning
150 S. Almaden Blvd., Suite 700
San Jose, CA 95113
(408) 286-4555 FAX:(408) 286-4558
www.jmhweiss.com

975 CALIFORNIA AVENUE

Palo Alto, California

TOPOGRAPHIC EXHIBIT

4691
PROJECT
September 5, 2008

